

# MARITAL STATUS AND LIVING ARRANGE-MENTS OF THE ELDERLY POPULATION IN GERMANY WITH SPECIAL EMPHASIS ON PEOPLE IN NEED OF CARE

Uta Ziegler
Gabriele Doblhammer
Universität Rostock
Rostocker Zentrum
22 June 2006

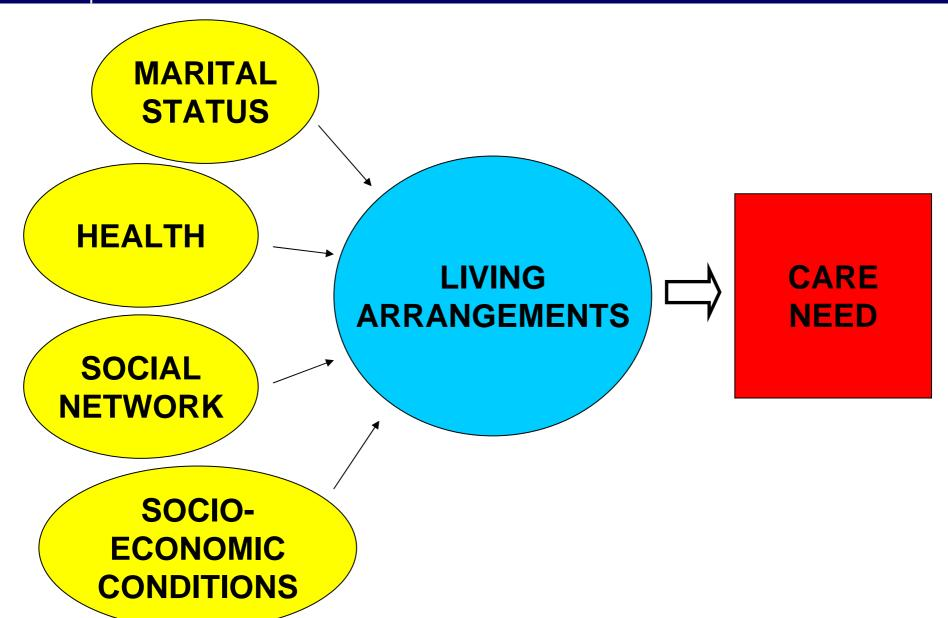


#### **STRUCTURE**

- I. INTRODUCTION FELICIE
- II. MARITAL STATUS AND LIVING ARRANGEMENT TODAY
- III. INFLUENCING FACTORS FOR THE FUTURE DEVELOPMENT OF MS AND LA
- IV. PROJECTIONS OF THE POPULATION BY MARITAL STATUS, HEALTH AND LIVING ARRANGEMENTS
- V. CONCLUSION

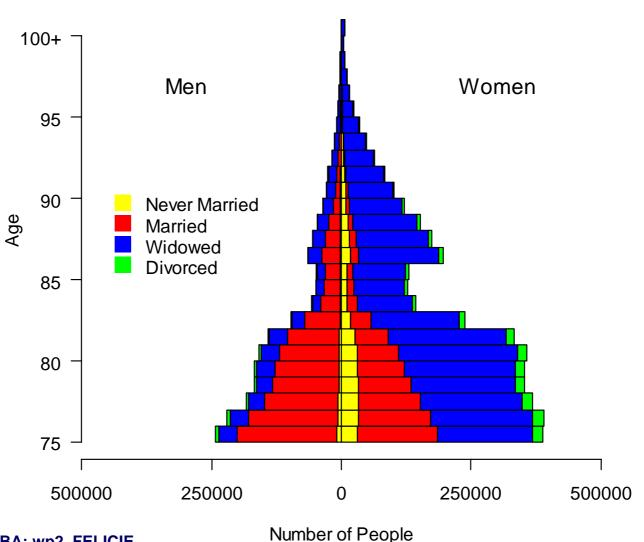


# I. INTRODUCTION



#### **II. POPULATION BY MARITAL STATUS**

• Age pyramid in the year 2000 from age 75 by marital status 2000

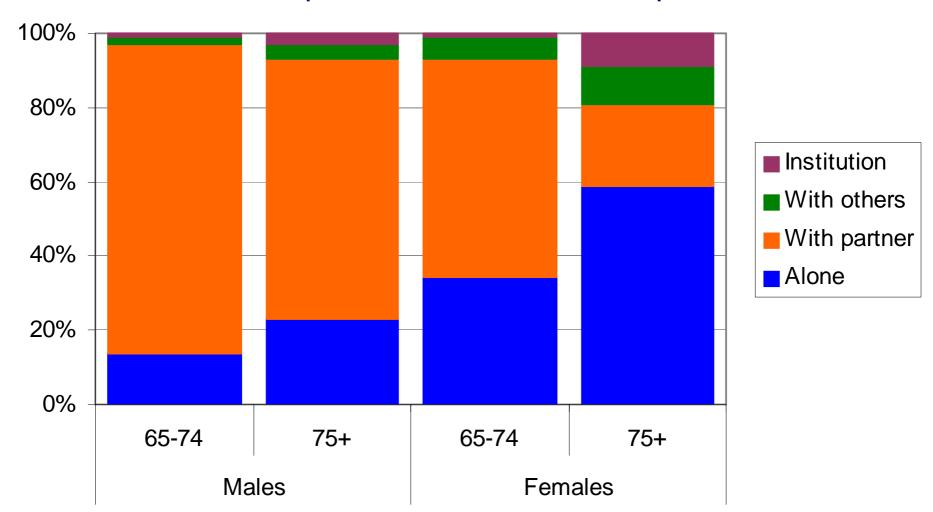


Source: StBA; wp2, FELICIE



#### II. POPULATION BY LIVING ARRANGEMENT

#### Household Composition in 2003, total Population



Source: Mikrozensus 2003



# WHICH FACTORS INFLUENCE THE LIVING ARRANGEMENTS IN OLD AGE?

- Health
- Children/Partner
  - Marital Status

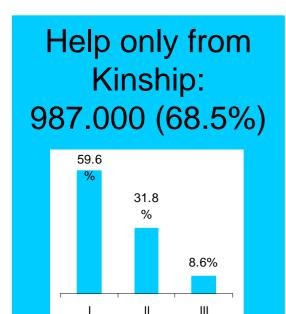


# **III. PEOPLE IN NEED OF CARE IN GERMANY 2003**

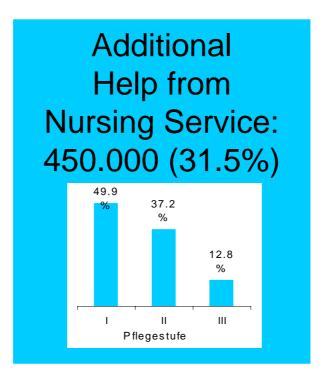
# 2.08 Millionen People in Need of Care (2.52%)

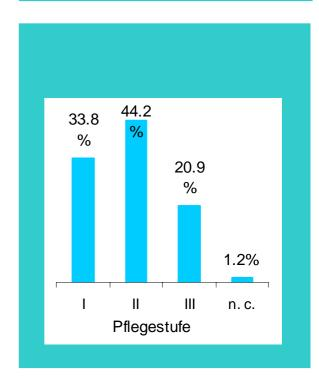
At Home: 1.44 Mio (69%)

In Institutions: 640.000 (31%)



Pflegestufe





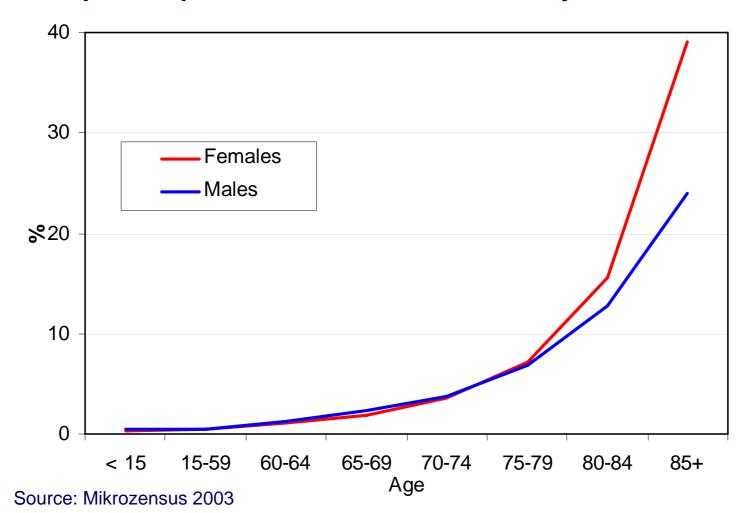
Source: Statistisches Bundesamt



# III. HEALTH

# Age is the biggest risk factor for Care Need

**Graph: People in Need of Care in Germany 2003** 





#### III. HYPOTHESES

# Expansion of Morbidity

- Decline in mortality among oldest old ages
- Decrease in fatality rate of chronic diseases
- Increase in prevalence of disability and morbidity

# Compression of Morbidity

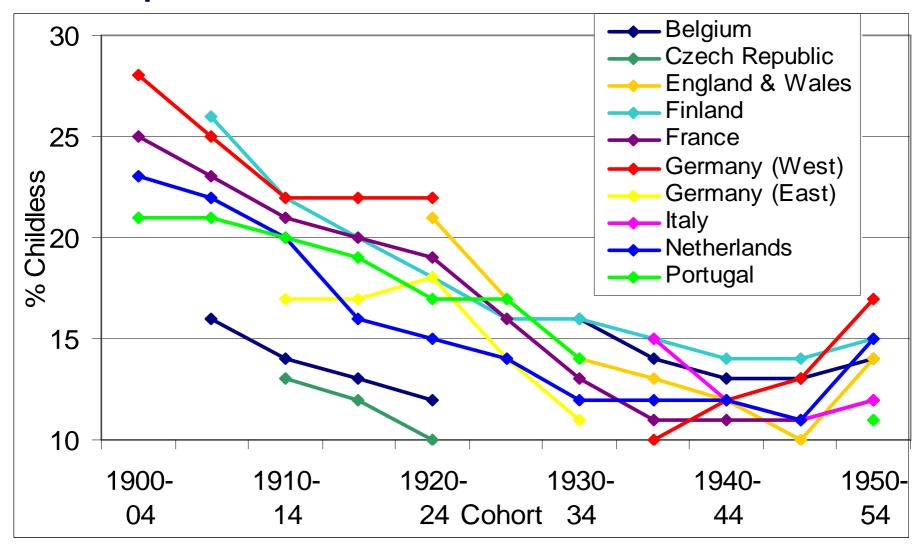
- Natural limit to life expectancy
- Postponement of morbidity onset to more advanced ages

# Dynamic Equilibrium Hypothesis



# **III. EXISTENCE OF CHILDREN**

#### Proportion of childless women in Felicie-countries



Source: national Data, FELICIE, interim report wp5



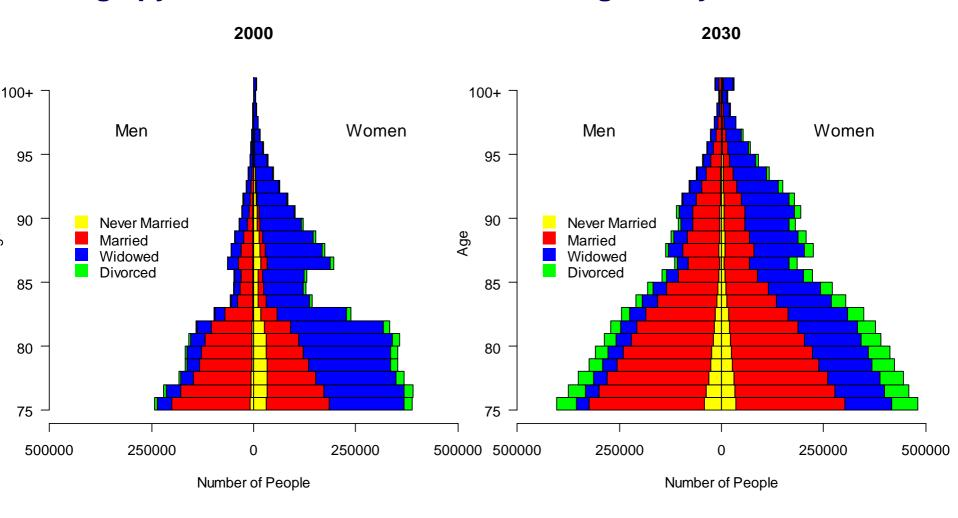
# IV. PROJECTIONS

the information about
health, marital status and
number of children are
combined with the population
projections



# IV. PROJECTIONS - MARITAL STATUS

Age pyramid in 2000 and 2030 from Age 75 by marital status

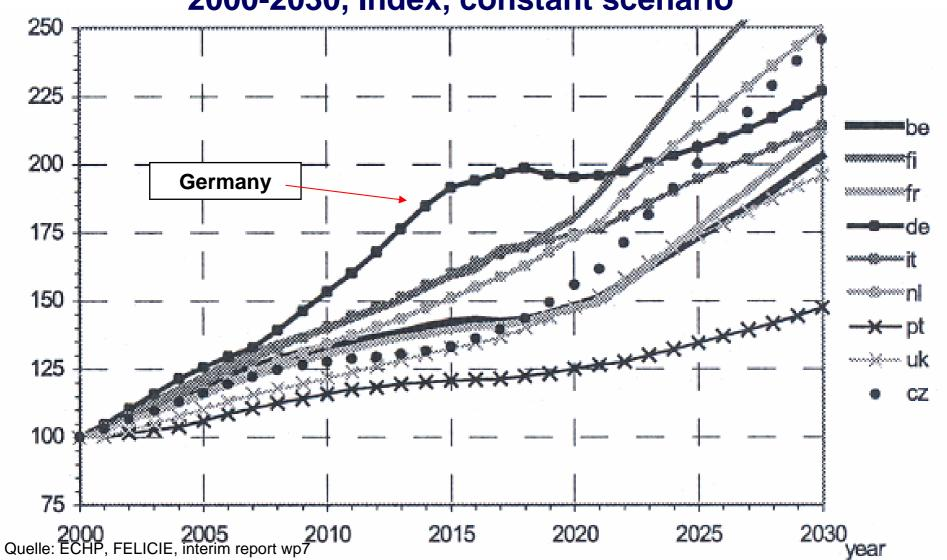


Quelle: StBA, interim report wp2 FELICIE



# **IV. PROJECTIONS - CARE**

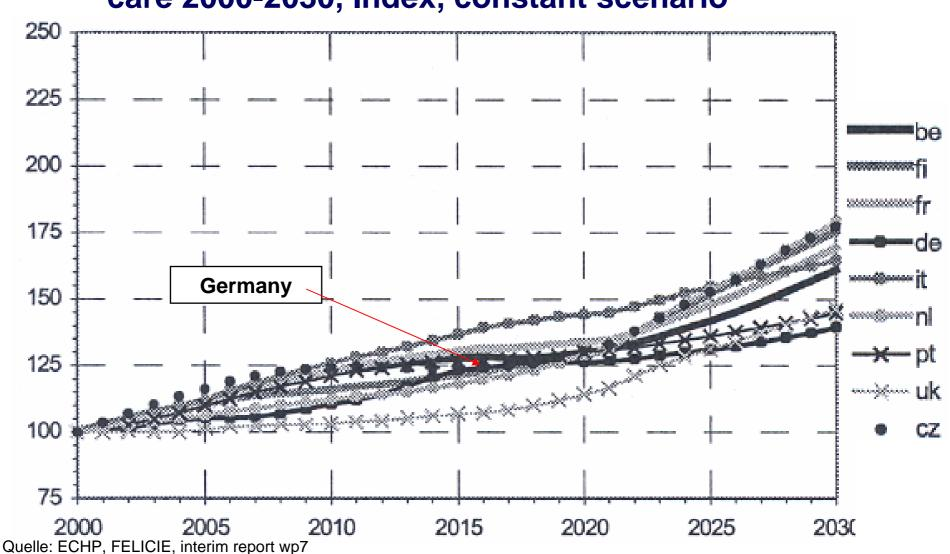
Development of the number of men in need of care 2000-2030, Index, constant scenario





# **IV. PROJECTIONS - CARE**

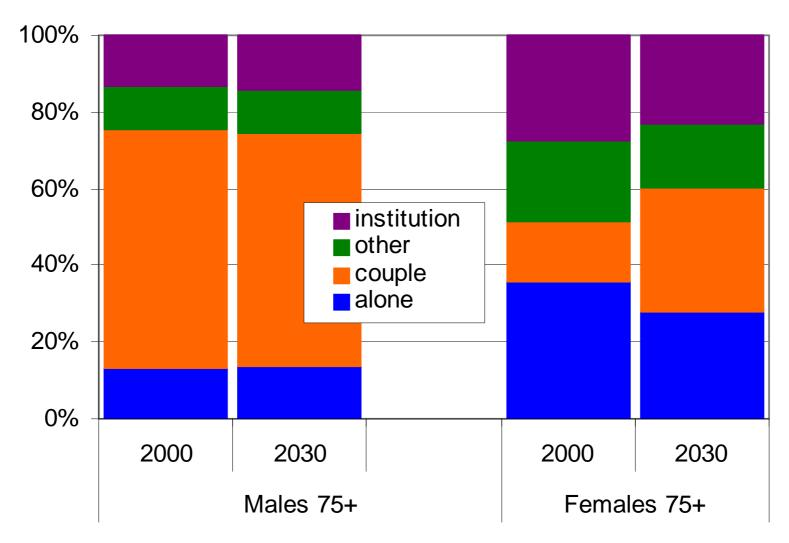
 Development of the number of women in need of care 2000-2030, Index, constant scenario





# IV. PROJECTIONS - LIVING ARRANGEMENT

Living Arrangement in Germany 2003 and 2030, total Pop., bad health



Source: Mikrozensus 2003, FELICIE preliminary projection results



# V. CONCLUSION

Within the next 30 years the number of people in need of care will rise.

However, they are to a higher extent married, have children and a higher education.

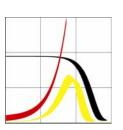


# V. CONCLUSION

→ the potential for care at home increases

**HOWEVER:** willingness to care?





# THANK YOU! QUESTIONS?

www.demogr.mpg.de http://www.wiwi.uni-rostock.de/~esf/index.html